



New job site lighting for GME cranes

Improve the safety of your job sites with our range of LED spotlights

Configuration: On mast and/or on jib

• Electrical power: 300 W, 240 V

Lighting intensity: 39,000 Lumens

Power supply: 230 – 400 V (option)

Control: Single switch (at the bottom) or two-way switch (at top and bottom)


Connection : all components are equipped with waterproof plugs, quick and easy


fitting

Protection : IP66

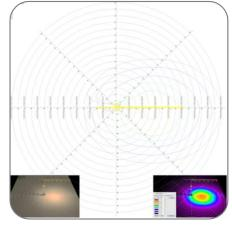
Lifespan 97000h

Warranty: 2 years





We can simulate the lighting of your job site by software to optimize the number of spotlights required.



What about GMA cranes?

Find our complete range (GME and GMA), all the models available and information concerning our product support :

